

Catalog #:

Type:


Date:

Project: Notes:

3"	acrobat	LED	Downlight	
----	---------	-----	-----------	--

**IC/CCEA New Construction Housing** 

Round or Square / Trimmed or Trimless



Wattage	CCT	Delivered Lumens	Efficacy		
10W	3000K	858lm	86lpw		
15W 3000K		1335lm	89lpw		
20W	3000K	1604lm	80lpw		
Lumens will vary depending on CCT ontic & lens option					

## Description

- Acrobat Air Tight IC/Chicago Plenum downlight delivers over 1600lm through a 3" aperture with four optical distributions. Delivered lumens are maintained in different ceiling thicknesses.
- Drivers are accessible from below the ceiling.

## **Field Replaceable LED Light Engine**

- 10W, 15W or 20W LED with 2 SDCM binning
- 2700K, 3000K, 3500K or 4000K at 90 CRI
- Field replaceable optics available in spot, narrow flood, ٠ flood or wide flood
- 50,000 hours at 70% lumen maintenance (L70)

## Field Replaceable Dimming Driver

- Power factor > 0.9, 50/60Hz
- Multiple dimming drivers available
- Complies with IEEEC62.41 surge protection

#### Housing

18 gauge galvanized steel housing and junction box with 1/2" trade size knockouts. Includes universal butterfly brackets to accommodate C-Channel, adjustable bar hangers, and EMT. C-Channel is recommended for T-bar ceilings and must be ordered separately. Adjustable wood joist bar hangers are included. Max. ambient temperature: 104°F (40°C)

#### **Ceiling Thickness**

- Accommodates ceiling thickness from 1/2" to 1-1/2" (Extended 2" collar available, must specify)
- · Delivered lumens are maintained through entire range

## **Trim Style**

- · Round spun aluminum trim with anodized finishes, consult factory for custom finishes
- · Square die-cast aluminum trim with powder coat finishes, consult factory for custom finishes
- · Trimless mud plate and wood ceiling option available

## Accessories

Accommodates (2) accessories, a media holder is required. Accessories are not compatible when used with lensed trim.

## Emergency

Remote inverter operates for 90 minutes with remote test switch available, requires above ceiling access.

## Listing/Warranty

- · Patent pending
- Five (5) year limited warranty
- UL listed to US and Canadian standards for damp locations
- UL listed to US and Canadian standards for wet ٠ locations when used with lens
- Meets ASTM E283 standards
- Meets CEC Title 24 JA8 High Efficacy LED requirements
- CCEA approved Chicago rated



## Housing Order Matrix (Example: A3-IC20S-R00-LCB-24)

Туре	Wattage	Driver		Aperture	Trim Style	Rev	Extended Collar	Hanger Bar
A3-IC (IC/CP)	10 (10W) 15 (15W) 20 (20W)	L3 EL1 EL2	(ERP, Universal Dim, Triac/ELV/0-10V 1% 120-277V) (Lutron Hi-lume® Fade-to-Black 1% 120-277V) (eldoLED DALI 1% 120-277V) (eldoLED 0-10V 1% 120-277V) 1 (DMX 1% 120-277V) 2 (DMX 1% 120-277V) 3 (Remote ERP, Universal Dim, Triac/ELV/0-10V 1% 120-277V)	-R (Round) -S (Square)	(blank) (Flanged) TL (Trimless) WC (Wood Ceiling)	00	(blank) (Standard 1-1/2") -2 (Up to 2")	(blank) (Standard) - <b>LCB-24</b> (24" C-Channel) <b>-LCB-48</b> (48" C-Channel)

1. Forward and reverse phase dimming at 120V only All drivers are accessible from below the ceiling.

**Optics** 

#### Trim Order Matrix (Example: A3-1RWH-WH2730-NL-00)

Trim	Aperture	Reflector Finish	Flange Finish	CCT / CRI	Optic	Lens Type	Rev
A3-1	R (Round) S (Square)	WH (White) CA <sup>2</sup> (Clear Alzak) BL (Black) SA (Satin Aluminum) BZ (Bronze)	(blank) (Trimless / Wood Ceiling) -WH (White) -BL (Black) -SA (Satin Aluminum) -BZ (Bronze)	27 (2700K / 90 CRI) 30 (3000K / 90 CRI) 35 (3500K / 90 CRI) 40 (4000K / 90 CRI)	30 (Narrow Flood) 50 (Flood)	-NL (No Lens - damp location) -FR (Frosted - wet location) -MP (Solite - wet location) -CL (Clear - wet location)	-00

2. Available in round aperture only

#### Accessories (Note: Media holder required)

A3-MHL	DR (Media Holder- required)
A3-HEX	(Hex Louver)
A3-FR	(Frosted Lens)
A3-MP	(Solite Lens)
A3-CL	(Clear Lens)
A3-LS	(Linear Spread Lens)

A3-10-OPTIC (10° Spot) A3-30-OPTIC (30° Narrow Flood) A3-50-OPTIC (50° Flood) A3-80-OPTIC (80° Wide Flood)


## Emergency

EM-1000 (2	5W LED	Remote Inverter)
EM-1002 (1	OW LED	Remote Emergency Driver
EM-1003 (3	5W LED	Remote Inverter)
EM-1004 (5	OW LED	Remote Inverter)

Spec-00113 Revised 10/24/2022







# **3" acrobat LED Downlight** IC/CCEA New Construction Housing

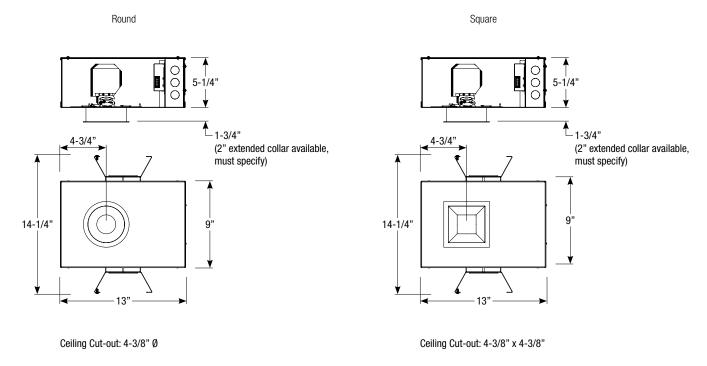
Round or Square / Trimmed or Trimless

Catalog	#:
---------	----

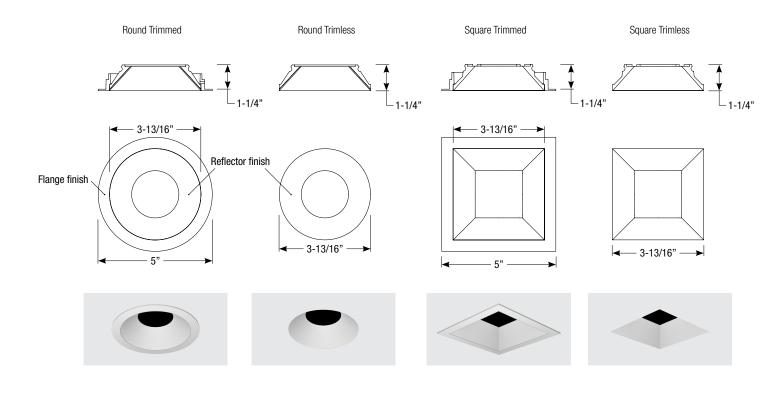
Date:

Project: Notes:

# **Housing Dimensions**



## **Trim Dimensions**



Spec-00113 Revised 10/24/2022

